AGENDA GEAUGA PUBLIC HEALTH October 25, 2023

2.0	Openin	ng of Meeting
	2.01 2.02 2.03	Pledge of Allegiance Declaration of Quorum Certification of Delivery of Official Notices of Meeting
3.0	Board	of Health
	3.01 3.02	Minutes, Regular Meeting September 27, 2023 Minutes, Special Meeting October 4, 2023
4.0	Health	District Staff Reports
	4.01 4.02 4.03 4.04	Population Health Report Environmental Health Report Administrator's Report Health Commissioner's Report
5.0	Comm	ittee Meetings
	No Rej	ports
6.0	Old Bu	asiness
	6.01	Geauga Public Health Rent Discussion

1.0

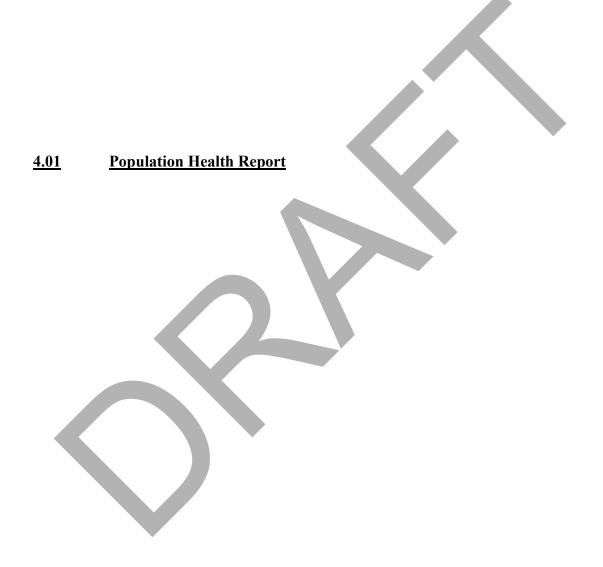
Call to Order

7.0 New Business

- 7.01 Resolutions
 - 7.01.01 Financial Reports, Resolution 23-10-07-01-01
 - 7.01.02 Permission to Approve Appropriations for Increase/Decrease
- 7.02 Permission to Allocate \$5,000 for O&M Mailing Costs
- 7.03 Resolution to Increase Certain Fees, Food Service Program, First Reading

8.0 Citizens' Remarks

- Session to last 20 minutes unless Board moves to extend.
- 2 minutes per speaker to make comments and ask questions.
- The Board will answer questions after having an opportunity to investigate responses following the meeting. This is not a press conference where answers should be expected on the spot.
- Board responses will be recorded and publicly filed with meeting minutes.
- 9.0 Executive Session
- 10.0 Adjournment



4.01.01

Safe Communities

The Coalition Coordinator attended The Great Geauga County Fair on August 31st and September 4th. The coordinator set up a display at the event with traffic safety materials and Geauga Public Health educational and promotional materials.

In collaboration with AAA, the Coalition Coordinator gave a presentation at Bainbridge Senior Center for their "Lunch and Learn" on September 12th. The coordinator and community partner discussed the basics of older driver safety, how to stay fit to drive, and the new distracted driving law with participants.

Through funding from the Safe Communities Grant, the Safe Communities Coordinator brought ThinkFast Interactive to Berkshire High School on September 18th. Students split into teams and participated in a one-hour interactive game show about teen driving topics.

4.01.02

Ohio Buckeyes Program (Car Seat Program)

The Health Educator distributed two convertible car seats to eligible families in Geauga County by conducting an educational session with each legal guardian on the proper way to install a car seat. The Health Educator then assisted the guardian with installing the car seat properly into their vehicle. The Health Educator also assisted a parent for a car seat check. The Health Educator explained and assisted the parent with how to properly install the car seat into their personal vehicle

4.01.03

Other Population Health Activities

The Health Educator distributed 65 Project DAWN Naloxone kits to the community in September.

4.01.04

Get Vaccinated Ohio-Public Health Initiative (GVO)

Geauga Public Health did not qualify for the GVO grant on its own and has applied in conjunction with Lake County General Health District. No grant deliverables are due at this time.

1

4.01.05

Vaccines for Children

During the month of September, Melissa K. RN in Geauga held four off-site clinics providing 79 immunizations to 48 individuals throughout the county.

Geauga RN assisted the staff at the DDC with their immunization clinic where a total of 138 immunizations were given to 71 individuals.

Melissa K, RN (Geauga) and Carol S. DON received continuing education training on the new RSV vaccine, Influenza, and the new updated 23/24 COVID vaccines.

LCGHD has received its Flu vaccines and the state nurses have begun holding off-site influenza clinics. More information to come.

4.01.06

Public Health Emergency Preparedness (PHEP)

During September, Ms. Lydia Castner has continued working closely with Lake County PHEP staff to complete PHEP and Cities Readiness Initiative Grant deliverables for the FY24 grant year and to prepare for the statewide anthrax full scale exercise in October. GPH's annual Medical Countermeasures Drills (PHEP Core Grant deliverable) will also be conducted on October 17 in conjunction with the statewide exercise. Ms. Castner has finalized an update of GPH's Continuity of Operations (COOP) plan and Risk Communications Plan and has begun work on creating a Communications Base Plan for an upcoming deliverable.

The following grant deliverables were submitted during the month of September:

- CRI Deliverable 2.1/ PHEP Core 12.1 Attendance at Medical Countermeasures Evaluation Seminar
- PHEP Core 5.1 Attendance at Quarter 1 Statewide Epidemiology Meeting

As of September 30, all deliverables due through October (as well as one due in December) have been submitted.

During the month of September, the Ohio Department of Health approved the following Deliverables:

- PHEP Core Deliverable 3.2 Whole Community Resilience Assessment Planning Tool Drill (submitted in August, December deadline)
- CRI Deliverable 2.1/ PHEP Core 12.1 Attendance at Medical Countermeasures Evaluation Seminar
- PHEP Core Deliverable 7.1 After Action Report Improvement Activity Plan
- PHEP Core 5.1 Attendance at Quarter 1 Statewide Epidemiology Meeting

Meetings/Events Attended:

- MCM Program Evaluation Seminar (9/6)
- ODH Medical Countermeasures Full Scale Exercise Final Planning Meeting (9/7)
- Point of Dispensing Meeting with Geauga County Dept. of Emergency Services and Water Resources (9/8)
- Northeast Ohio Healthcare Coalition Public Health Workgroup (9/11)
- Point of Dispensing Meeting with Geauga County Dept. of Emergency Services and Cardinal Local Schools (9/11)
- Point of Dispensing Meeting with Geauga County Dept. of Emergency Services and Chardon Surgery Center (9/13)
- Lake County General Health District Full Scale Exercise Final Planning Meeting (9/13)
- Geauga County Police Chief's Meeting with Geauga County Dept. of Emergency Services to discuss site security plans for Points of Dispensing (9/14)
- Northeast Ohio Regional Epidemiology, Public Health, and Medical Reserve Corps Meetings (9/15)
- Geauga County Local Emergency Planning Commission Meeting (9/19)
- Northeast Ohio Regional Full Scale Exercise Planning Meeting (9/25)
- Emergency Response Plan Communication Annex Workgroup Meeting (9/26)
- Perry Nuclear Power Plant Annual Emergency Operations Center Training (Lake County) (9/27)
- Biowatch Risk Communications Workgroup (9/27)

4.01.07

Epidemiology

The Pertussis outbreak that first started in March continued into September. To date, Geauga County has 95 confirmed cases, one of which resulted in a hospitalization. The months with highest incidence were May (22), June (32), and July (14). There has been a sharp decline in the past two months, but the most recent case was reported on September 20. The outbreak disproportionately affected Geauga County's Amish communities (95% of cases), with Middlefield, Huntsburg, and Burton having the highest numbers. Of the confirmed cases, a total of 54 (57%) were unvaccinated, 27 (28%) had received some vaccine but were not up to date with vaccination, and 14 (15%) had unknown immunization status. GPH began holding vaccination clinics in April, with a total of 131 pertussis-containing vaccinations given through September. The DDC Clinic also provided 236 pertussis-containing vaccinations since the start of the outbreak.


Ms. Priyanka Parikh noted that there continues to be an elevated number of cases of enteric disease observed over the past three months.

During the month of September, Ms. Parikh received and fielded various requests for information from school staff about COVID-19 and current guidelines, as well as from residents regarding current isolation and preventive measures as well as the new booster vaccines. Updated COVID-19 information was also provided for long term care facilities. In addition, Ms. Parikh provided education for a case and case's family members about risk factors and preventive measures for Legionnaire's Disease.

During September, three long term care facilities in Geauga County had COVID-19 outbreaks, including nine staff and 21 residents, for a total of 30 outbreak-associated cases. All long-term care facilities were provided with the most recent COVID-19 resources.

<u>Communicable Diseases Reported by Month:</u> Ohio Disease Reporting System (ODRS)

Communicable Disease	Jan	Feb	Mar	Apr	May	Jun	Jul	Aug	Sept
Campylobacteriosis	2	1	1	0	1	1	3	2	5
Chlamydia infection	5	12	9	6	10	4	8	4	4
COVID-19	286	227	204	105	87	41	38	105	206
CP-CRE	0	0	2	0	0	0	0	0	0
Giardiasis	0	0	1	0	0	0	0	0	0
Gonococcal infection	1	1	1	1	3	3	3	1	1
Haemophilus influenzae (invasive disease)	0	0	1	1	0	0	0	0	0
Hepatitis B (including delta) - chronic	1	0	2	1	0	0	1	1	0
Hepatitis C - chronic	1	1_	0	4	3	0	3	2	1
Influenza-associated hospitalization	7	5	0	0	0	0	0	0	0
Legionellosis	1	0	0	0	0	0	1	1	0
Lyme Disease	1	0	0	1	1	5	8	2	1
Meningitis – aseptic/viral	0	0	0	0	0	0	0	1	0
Mumps	0	0	0	0	0	0	0	1	0
Pertussis	4	4	13	15	23	22	10	2	1
Salmonellosis	1	1	1	0	1	0	3	1	1
Shigellosis	0	1	0	0	0	0	0	0	0
Streptococcal - Group A - invasive	3	1	4	1	3	1	1	0	1
Streptococcal - Group B - in newborn	0	1	0	0	0	0	0	0	0
Streptococcus pneumoniae - invasive antibiotic resistance unknown or non-resistant	1	1	0	0	1	0	0	0	0
Syphilis - early	0	0	1	0	0	0	0	0	0
Syphilis - primary	0	1	0	0	0	0	0	0	0
Syphilis - secondary	0	0	1	0	0	0	0	0	0
Syphilis - congenital	0	0	0	0	1	0	0	0	0
Varicella	1	0	1	1	1	0	0	0	0



<u>4.02.01</u>

Director's Report

No additional information to report at this time.

4.02.02

Food Safety

No additional information to report at this time.

<u>4.02.03</u>

Program Inspections

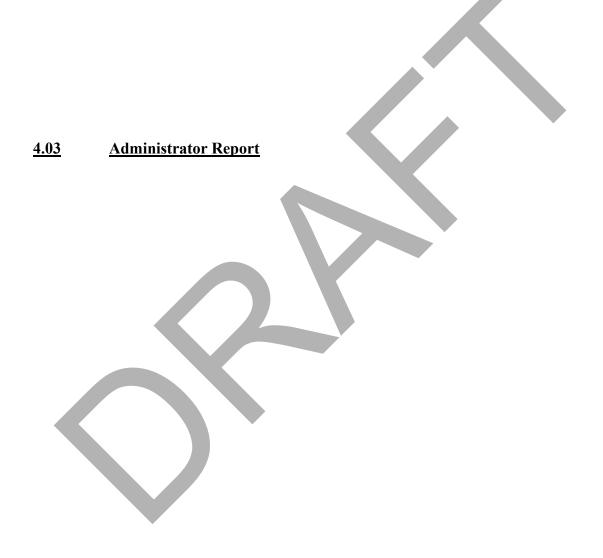
Environmental Health staff conducted the following program inspections during September:

Program	Inspections
Private Water Systems (wells)	**
Camps	0
Swimming Pools/Spas	0
*Food	120
Sewage Systems	**
For Sale of Property	**
HB 110 (Semi-Public) Systems	**
Plumbing	**
Schools	4
Nuisance Complaints	**

^{*}Includes routine inspections, reinspections, mobiles, temporaries, plan reviews, pre-licensing inspections, food-related nuisance complaints, and consultations.

1

^{**}Numbers not available at this time.



4.03.01

Administrator

- 1. Parkman Wells Phase II of the Parkman Wells replacement has started. Additional wells have also been identified and will be addressed through the Phase 2 contract after discussion with Ohio Environmental Protection Agency.
- 2. Rent Continued to have conversations with County Administrator and Deputy Administrator regarding potential rent amount.
- 3. Health District Advisory Council (HDAC) Met with the HDAC in September 2023. HDAC was pleased with the general direction of the Health Department but did want to discuss the amount of rent that was expected of GPH.
- 4. Workload Overall workload due to increase in work related to Operation & Maintenance, rental discussions, Parkman Wells, etc., has put incredible strain on the ability to complete tasks necessary for GPH.
- 5. Operation & Maintenance Working with the County Treasurer and Auditor to allow the use of the Point & Pay system to accept credit cards as an online payment for the program.

4.03.02

Notes to Financial Statements

Accounts Payable by G/L Distribution Report. This is the day-to-day or current expenses report.

Notes on Chart 1

As of September 30, 2023, 75% of the year is complete. This percentage is a point of reference for what percentage of revenue and expense you might expect to see received/expensed at this point in the year.

The following are explanations for revenues and/or expenses that are significantly over budget or under budget from that reference point.

REVENUE:

- 1. License is showing over budget as the Food Licenses are being issued.
- 2. Other Revenue is showing over budget. The EPA wired a payment for the Parkman wells in the amount of \$150,330.00.

EXPENSES:

This being the ninth month of the year there are no expenses that are significantly over or under budget.

Notes on Chart 2

Chart 2 is a comparison of the beginning cash balance of each fund to the current cash balance of each fund.

- 1. Food Service (6005) is showing an increase in cash balance. We are starting to process the 2023 Food Service Licenses. This is typical of previous years and Health Districts in general.
- 2. Immunization Action Plan (6025) is showing an increase in expenses. We have not received the offset revenue.

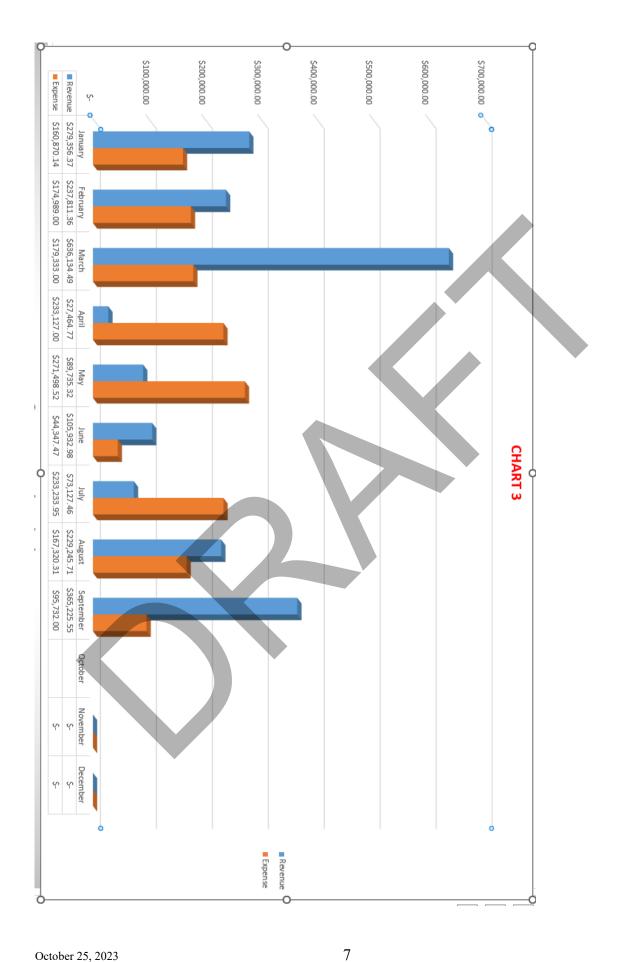
Notes on Chart 3

The bar graph compares the revenue and expenses by each month for all funds combined. In August we received a check for Environmental Assistance which raised revenue significantly.



	CI	HART 1				
MONTH OF:		SEI	ľ	'EMBI	ER	
		Revised		YTD	% of Budget	
Revenue Type		Budget		Revenue	Received	
Property and Other Taxes	\$	564,222.00	\$	579,422.91	102.69%	
State Reimbursement-Real Estate	\$	75,486.00	\$	37,336.36	49.46%	
State Revenues	\$	711,064.00	\$	242,042.37	34.04%	
Local Government Tax	\$	-	\$	-		
Permits	\$	725,000.00	\$	246,983.10	34.07%	
Inspection Fees	\$	507,000.00	\$	121,873.00	24.04%	
Fees	\$	236,500.00	\$	214,500.92	90.70%	
Licenses	\$	200,000.00	\$	179,566.37	89.78%	1
Fines	\$	1,000.00	\$	3,502.00	350.20%	
Fees Infectious Waste Fees	\$	750.00	\$	-	0.00%	
Fees Solid Waste Fees	\$	15,000.00	\$	4,400.00	29.33%	
Foundation Revenue	\$	13,000.00	\$	4,400.00	25.5570	
	-	12 000 00	_	0.505.00	72 500/	
Water Testing Fee	\$	13,000.00	\$	9,565.00	73.58%	
Federal Grants	\$	147,000.00	\$	31,923.48	21.72%	
Local Match	\$	-	\$	-		
Reimbursements	\$	-	\$	-		
Other Revenue	\$	760,670.00	\$	283,777.57	37.31%	2
Other Revenue Other Recepits	\$	-	\$	8,580.00	0.00%	
Other Revenue Other Revenue	\$	14,500.00	\$	80,465.93	554.94%	
Other Revenue Real Estate Fee Refund	\$	_	\$	95.00		K
Transfers In	\$	329,500.00	\$	-	0.00%	
Total Revenue	\$	4,300,692.00	\$	2,044,034.01	47.53%	
Total Nevenue	7	· ·	÷	ear Completed	75.00%	
		rercentage	U1 y	ear completed	75.0070	
		Revised		YTD	% of Budget	
Expense Type		Budget		Expense	Used	
Salaries	\$	666,494.00	\$	452,525.43	67.90%	
OPERS	\$	103,761.00	\$	60,819.27	58.61%	
Medicare	\$	21,615.00	\$	6,478.03	29.97%	
Workers Compensation	\$	37,273.00	\$	-	0.00%	
Hospitalization	\$	162,566.00	\$	85,641.36	52.68%	
Unemployment	\$	40,000.00	\$	22,792.48	56.98%	
Contract Services	\$	3,672,539.17	\$	520,197.01	14.16%	
Travel	\$	46,644.60	\$	13,094.68	28.07%	
Vehicle Expense	\$	40,044.00	\$	13,034.08	28.0776	
'	-	42 770 55	_	-	1 510/	
Legal Fees	\$	12,770.55	\$	588.66	4.61%	
Advertising	\$	4,571.00	\$	1,015.34	22.21%	
State Remittance	\$	65,473.00	\$	33,764.00	51.57%	
State Remittance Ohio Permit Fee	\$	19,830.00	\$	8,004.00	40.36%	
State Remittance Ohio Water Test Fee	\$	-	\$	-	0.00%	
Materials and Supplies	\$	30,656.98	\$	5,324.49	17.37%	
Materials and Supplies Supplies	\$	21,069.78	\$	10,324.59	49.00%	
Materials and Supplies Vaccine Supply	\$	18,047.03	\$	1,960.80	10.86%	
	\$	42,898.43	\$	19,973.47	46.56%	
Equipment	\$					
Equipment Equipment		21,303.00	\$	509.72	2.39%	
Equipment Equipment Maintenance	\$	3,100.00	\$	200.59	6.47%	
Other	\$	347,293.02	\$	205,470.26	59.16%	
011 0 1 8	_ C	11,000.00	\$	9,311.02	84.65%	
					0.00%	
Other Health Emergency	\$	-	\$	-		
Other Health Emergency Other Other Expenses	\$	- 111,751.52	\$	- 25,861.99	23.14%	
Other Health Emergency Other Other Expenses	\$	- 111,751.52 1,000.00		- 25,861.99 -		
Other Health Emergency Other Other Expenses Other State RE Tax Expenses	\$		\$	- 25,861.99 - 76,114.20	23.14%	
Other Health Emergency Other Other Expenses Other State RE Tax Expenses Other VS Remit to State	\$ \$ \$	1,000.00	\$ \$	-	23.14% 0.00%	
Other Health Emergency Other Other Expenses Other State RE Tax Expenses Other VS Remit to State Refunds	\$ \$ \$ \$	1,000.00 164,396.86	\$ \$ \$	76,114.20	23.14% 0.00% 46.30%	
Other Health Emergency Other Other Expenses Other State RE Tax Expenses Other VS Remit to State Refunds Repair Services	\$ \$ \$ \$ \$	1,000.00 164,396.86 16,600.00	\$ \$ \$ \$	76,114.20	23.14% 0.00% 46.30% 2.89% 0.00%	
Other Health Emergency Other Other Expenses Other State RE Tax Expenses Other VS Remit to State Refunds Repair Services Transfers Out	\$ \$ \$ \$ \$ \$	1,000.00 164,396.86 16,600.00 - 204,500.00	\$ \$ \$ \$ \$	76,114.20 480.00 -	23.14% 0.00% 46.30% 2.89% 0.00%	
Other Health Emergency Other Other Expenses Other State RE Tax Expenses Other VS Remit to State Refunds Repair Services Transfers Out	\$ \$ \$ \$ \$	1,000.00 164,396.86 16,600.00 - 204,500.00 5,847,153.94	\$ \$ \$ \$ \$	76,114.20	23.14% 0.00% 46.30% 2.89% 0.00%	
Other Health Emergency Other Other Expenses Other State RE Tax Expenses Other VS Remit to State Refunds Repair Services Transfers Out Total Expense	\$ \$ \$ \$ \$ \$ \$	1,000.00 164,396.86 16,600.00 - 204,500.00 5,847,153.94 Percentage	\$ \$ \$ \$ \$ \$ of y	76,114.20 480.00 - 1,560,451.39 ear Completed	23.14% 0.00% 46.30% 2.89% 0.00% 0.00% 26.69%	
Other Health Emergency Other Other Expenses Other State RE Tax Expenses Other VS Remit to State Refunds Repair Services Transfers Out Total Expense	\$ \$ \$ \$ \$ \$ \$	1,000.00 164,396.86 16,600.00 - 204,500.00 5,847,153.94	\$ \$ \$ \$ \$ \$ of y	76,114.20 480.00 - - 1,560,451.39	23.14% 0.00% 46.30% 2.89% 0.00% 0.00% 26.69%	
Other Health Emergency Other Other Expenses Other State RE Tax Expenses Other VS Remit to State Refunds Repair Services Transfers Out Total Expense	\$ \$ \$ \$ \$ \$ \$	1,000.00 164,396.86 16,600.00 - 204,500.00 5,847,153.94 Percentage	\$ \$ \$ \$ \$ \$ of y	76,114.20 480.00 - 1,560,451.39 ear Completed	23.14% 0.00% 46.30% 2.89% 0.00% 0.00% 26.69%	
Other County RE Tax Expenses Other Health Emergency Other Other Expenses Other State RE Tax Expenses Other VS Remit to State Refunds Repair Services Transfers Out Total Expense Revenue Less Expense Beginning Cash Balance Total Cash on Hand	\$ \$ \$ \$ \$ \$ \$	1,000.00 164,396.86 16,600.00 - 204,500.00 5,847,153.94 Percentage	\$ \$ \$ \$ \$ \$ of y	76,114.20 480.00 - - 1,560,451.39 ear Completed 483,582.62	23.14% 0.00% 46.30% 2.89% 0.00% 0.00% 26.69%	

			483,582.62	Ş	Check Figure	1	\$	\$·				
						1,560,451.39	❖	\$ 2,044,034.01				
		•	4,733,937.26	Ş	\$ 4,733,937.26	1,560,451.39	s	\$ 2,044,034.01	4,250,354.64	Ş		Total
	-16.18%	·	176,027.49	\$	\$ 176,027.49	35,808.62	❖	\$ 1,818.92	210,017.19	\$	Population Health Fund	6042
	-1.40%	·	43,613.42	s	\$ 43,613.42	21,513.73	↔	\$ 20,896.65	44,230.50	s	Workforce Development	6041
	35.90%	·	73,916.24	s	\$ 73,916.24	18,997.82	↔	\$ 38,525.81	54,388.25	s	Injury Prevention	6040
	1.66%	·	52,879.66	٠Ş	\$ 52,879.66	16,387.66	↔	\$ 17,250.00	52,017.32	s	Alcohol, Tobacco & Other Drugs	6039
		\$·		₩	\$	1	↔	٠.			Not Used	6038
	-22.96%	\$	225,092.51	÷	\$ 225,092.51	84,852.23	↔	\$ 17,755.00	292,189.74	s	For Sale of Property	6037
	-78.66%	\$	15,176.07	↔	\$ 15,176.07	166,803.00	↔	\$ 110,847.70	71,131.37	↔	Environmental Health Assistance	6036
		\$	25,000.00	↔	\$ 25,000.00	1	↔	·	25,000.00	❖	Emergency Response Fund	6030
		\$	-	Ş	\$ -	-	↔	↔			Child & Family Health Services	6027
		·		ş	\$		↔	\$·			Women, Infants, and Children	6026
2	-18.59%	⊹	29,383.39	\$	\$ 29,383.39	36,944.17	↔	\$ 30,235.00	36,092.56	❖	Immunization Action Plan	6025
		\$·		↔	\$	-	↔	\$·		↔	Not Used	6024
	17.58%	⊹	1,072,524.23	⊹	\$ 1,072,524.23	206,616.80	↔	\$ 366,974.75	912,166.28	❖	Sewage Treatment Systems	6023
	-4.59%	φ.	409,918.66	ş	\$ 409,918.66	44,882.12	↔	\$ 25,179.00	429,621.78	↔	Public Health Infrastructure	6021
		\$		ş	\$	-	↔	·		↔	Not Used	6019
	30.23%	\$·	34,132.40	S	\$ 34,132.40	3,800.44	↔	\$ 11,723.75	26,209.09	❖	Swimming Pools	6018
	-1.86%	φ.	190,572.96	∿	\$ 190,572.96	219,056.39	↔	\$ 215,453.00	194,176.35	↔	Private Water Systems	6011
	-3.87%	\$·	105,443.93	↔	\$ 105,443.93	8,646.63	↔	\$ 4,400.00	109,690.56	↔	Infectious Waste/ Solid Waste	6008
1	77.52%	\$	299,227.66	⊹	\$ 299,227.66	55,550.99	₹S	\$ 186,218.37	168,560.28	❖	Food Service	6005
	36.83%	\$	15,591.25	↔	\$ 15,591.25	230.44	Ş	\$ 4,427.00	11,394.69	❖	Trailer Park	6004
	21.81%	·	1,965,437.39	₩	\$ 1,965,437.39	640,360.35	₩	\$ 992,329.06	1,613,468.68	↔	Board of Health	6002
	Increase/Decrease	Difference	Position Report	Po	Cash Balance	Budget Performance	Budg	Budget Performance	Cash Balance		name	Number
	Percentage		YTD Cash Per Cash	ĭ	Ending	YTD Expense Per	ΥTI	YTD Revenue Per	Beginning		Fund	Fund
						ER	W	NALLARS			ONTH OF:	OM
									CHART 2	우		





Vendor	Invoice No.	Invoice Description	Status	Invoice Date	Due Date	G/L Date	Received Date	Payment Date	Invoice Amount
Fund 6002 - Board of Health Fund Account 101.9999 - Cash Equity									
39809 - CUYAHOGA COUNTY BD OF HEALTH	ESI2023-08	BOH other Cuyahoga	Paid by Check # 1144221	09/06/2023	09/06/2023	09/13/2023		09/13/2023	(2,000.00)
16987 - GEAUGA COUNTY SHERIFF	23-113.1	BOH travel blanket	Paid by Check # 1144212	09/06/2023	09/06/2023	09/13/2023		09/13/2023	(173.35)
53003 - MCDONALD HOPKINS LLC	1486277	BOH Contract Services - McDonald Hopkins	Paid by Check # 1144228	09/06/2023	09/06/2023	09/13/2023	>	09/13/2023	(6,187.50)
53003 - MCDONALD HOPKINS LLC	1486276	BOH Contract Services - McDonald Hopkins	Paid by Check # 1144228	09/06/2023	09/06/2023	09/13/2023		09/13/2023	(500.00)
42013 - CLEVELAND PLUMBING INDUSTRY	10102023	BOH travel blanket	Paid by Check # 1144721	09/13/2023	09/13/2023	09/20/2023		09/20/2023	(50.00)
17180 - OHIO DIVISION OF REAL ESTATE	082023	BOH - other - Ohio Div.	Paid by Check # 1144706	09/13/2023	09/13/2023	09/20/2023		09/20/2023	(22.50)
27248 - STAPLES INC DBA QUILL LLC	34220828	of Real Estate BOH materials & supplies	Paid by Check #	09/13/2023	09/13/2023	09/20/2023		09/20/2023	(15.16)
27248 - STAPLES INC DBA QUILL LLC	34200155	Staples/Quill BOH materials & supplies		09/13/2023	09/13/2023	09/20/2023		09/20/2023	(56.83)
27248 - STAPLES INC DBA QUILL LLC	34195657	Staples/Quill BOH materials & supplies		09/13/2023	09/13/2023	09/20/2023		09/20/2023	(5.93)
31282 - SUNRISE SPRINGS WATER CO	170511	Staples/Quill BOH materials & supplies		09/13/2023	09/13/2023	09/20/2023		09/20/2023	(31.50)
34331 - VERIZON WIRELESS	9942768989	Sunrise Springs BOH other - Verizon	1144712 Paid by Check #	09/13/2023	09/13/2023	09/20/2023		09/20/2023	(426.37)
45165 - COMDOC INC	in5868939	BOH Equipment blanket		09/20/2023	09/20/2023	09/27/2023		09/27/2023	(68.38)
53003 - MCDONALD HOPKINS LLC	1487294	BOH Contract Services -	1145108 Paid by Check #	09/20/2023	09/20/2023	09/27/2023		09/27/2023	(412.50)
16987 - GEAUGA COUNTY SHERIFF	23-115.1	McDonald Hopkins BOH travel blanket	1145113 Paid by Check #	09/20/2023	09/20/2023	09/27/2023		09/27/2023	(10.00)
724 - CHARDON OIL CO INC	7687584	BOH Travel Chardon Oil	,	09/20/2023	09/20/2023	09/27/2023		09/27/2023	(250.67)
19310 - GEAUGA COUNTY TOWNSHIP	10252023	BOH materials & supplies	•	09/27/2023	09/27/2023	10/04/2023		10/04/2023	(105.00)
ASSOCIATION 2379 - INTERSTATE TOWING & TRANSPORT	23-90005	BOH travel blanket	1145439 Paid by Check #	09/27/2023	09/27/2023	10/04/2023		10/04/2023	(85.00)
SPECIALISTS INC 27248 - STAPLES INC DBA QUILL LLC	34428313	BOH materials & supplies	,	09/27/2023	09/27/2023	10/04/2023		10/04/2023	(26.34)
27248 - STAPLES INC DBA QUILL LLC	34429829	Staples/Quill BOH materials & supplies	•	09/27/2023	09/27/2023	10/04/2023		10/04/2023	(18.59)
27248 - STAPLES INC DBA QUILL LLC	34430350	Staples/Quill BOH materials & supplies	•	09/27/2023	09/27/2023	10/04/2023		10/04/2023	(18.59)
31282 - SUNRISE SPRINGS WATER CO	180693	Staples/Quill BOH materials & supplies Sunrise Springs	1145444 Paid by Check # 1145445	09/27/2023	09/27/2023	10/04/2023		10/04/2023	(42.50)



8784 - TREASURER OF STATE OF OHIO / AOS	04A23GEAU- FA22	BOH other Treas of State OH / AOS	Paid by Check # 09/27/2023 1145430	09/27/2023	10/04/2023	10/04/2023	(3,341.50)
		,	Account 101.9999 - Cash	Equity Totals	Invoice Transactions	5 22 ((\$13,848.21)
Account 202 - Acccounts Payable							
39809 - CUYAHOGA COUNTY BD OF HEALTH	ESI2023-08	BOH other Cuyahoga	Paid by Check # 09/06/2023	09/06/2023	09/13/2023	09/13/2023	.00
16987 - GEAUGA COUNTY SHERIFF	23-113.1	BOH travel blanket	1144221 Paid by Check # 09/06/2023 1144212	09/06/2023	09/13/2023	09/13/2023	.00
53003 - MCDONALD HOPKINS LLC	1486277	BOH Contract Services -	Paid by Check # 09/06/2023	09/06/2023	09/13/2023	09/13/2023	.00
53003 - MCDONALD HOPKINS LLC	1486276	McDonald Hopkins BOH Contract Services -	1144228 Paid by Check # 09/06/2023 1144228	09/06/2023	09/13/2023	09/13/2023	.00
31282 - SUNRISE SPRINGS WATER CO	170511	McDonald Hopkins BOH materials & supplies	Paid by Check # 09/13/2023	09/13/2023	09/20/2023	09/20/2023	.00
17180 - OHIO DIVISION OF REAL ESTATE	082023	Sunrise Springs BOH - other - Ohio Div.	1144712 Paid by Check # 09/13/2023	09/13/2023	09/20/2023	09/20/2023	.00
27248 - STAPLES INC DBA QUILL LLC	34220828	of Real Estate BOH materials & supplies Staples/Quill	1144706 Paid by Check # 09/13/2023 1144707	09/13/2023	09/20/2023	09/20/2023	.00
27248 - STAPLES INC DBA QUILL LLC	34200155	BOH materials & supplies	Paid by Check # 09/13/2023	09/13/2023	09/20/2023	09/20/2023	.00
27248 - STAPLES INC DBA QUILL LLC	34195657	Staples/Quill BOH materials & supplies Staples/Quill	1144708 Paid by Check # 09/13/2023 1144709	09/13/2023	09/20/2023	09/20/2023	.00
42013 - CLEVELAND PLUMBING INDUSTRY	10102023	BOH travel blanket	Paid by Check # 09/13/2023	09/13/2023	09/20/2023	09/20/2023	.00
34331 - VERIZON WIRELESS	9942768989	BOH other - Verizon	1144721 Paid by Check # 09/13/2023	09/13/2023	09/20/2023	09/20/2023	.00
45165 - COMDOC INC	in5868939	BOH Equipment blanket	1144714 Paid by Check # 09/20/2023 1145108	09/20/2023	09/27/2023	09/27/2023	.00
16987 - GEAUGA COUNTY SHERIFF	23-115.1	BOH travel blanket	Paid by Check # 09/20/2023	09/20/2023	09/27/2023	09/27/2023	.00
53003 - MCDONALD HOPKINS LLC	1487294	BOH Contract Services -	1145101 Paid by Check # 09/20/2023	09/20/2023	09/27/2023	09/27/2023	.00
724 - CHARDON OIL CO INC	7687584	McDonald Hopkins BOH Travel Chardon Oil	1145113 Paid by Check # 09/20/2023	09/20/2023	09/27/2023	09/27/2023	.00
31282 - SUNRISE SPRINGS WATER CO	180693		1145079 Paid by Check # 09/27/2023	09/27/2023	10/04/2023	10/04/2023	.00
8784 - TREASURER OF STATE OF OHIO / AOS			1145445 Paid by Check # 09/27/2023	09/27/2023	10/04/2023	10/04/2023	.00
27248 - STAPLES INC DBA QUILL LLC	FA22 34428313		1145430 Paid by Check # 09/27/2023	09/27/2023	10/04/2023	10/04/2023	.00
27248 - STAPLES INC DBA QUILL LLC	34429829		1145442 Paid by Check # 09/27/2023	09/27/2023	10/04/2023	10/04/2023	.00
27248 - STAPLES INC DBA QUILL LLC	34430350	Staples/Quill BOH materials & supplies Staples/Quill	1145443 Paid by Check # 09/27/2023 1145444	09/27/2023	10/04/2023	10/04/2023	.00



Country							
19310 - GEAUGA COUNTY TOWNSHIP ASSOCIATION	10252023	BOH materials & supplies	Paid by Check # 09/27/2023 1145439	09/27/2023	10/04/2023	10/04/2023	.00
2379 - INTERSTATE TOWING & TRANSPORT SPECIALISTS INC	23-90005	BOH travel blanket	Paid by Check # 09/27/2023 1145421	09/27/2023	10/04/2023	10/04/2023	.00
SI ECIALISTS INC			Account 202 - Accounts	Payable Totals	Invoice Transaction	ns 22	\$0.00
Department 053 - Health Department Sub Department 00 - Non Departmental							
Account 601 - Contract Services 53003 - MCDONALD HOPKINS LLC	1486277	BOH Contract Services - McDonald Hopkins	Paid by Check # 09/06/2023 1144228	09/06/2023	09/13/2023	09/13/2023	6,187.50
53003 - MCDONALD HOPKINS LLC	1486276	BOH Contract Services - McDonald Hopkins	Paid by Check # 09/06/2023 1144228	09/06/2023	09/13/2023	09/13/2023	500.00
53003 - MCDONALD HOPKINS LLC	1487294	BOH Contract Services - McDonald Hopkins	Paid by Check # 09/20/2023 1145113	09/20/2023	09/27/2023	09/27/2023	412.50
		MeDonala Hopkins	Account 601 - Contract 5	Services Totals	Invoice Transaction	ns 3	\$7,100.00
Account 701.5301 - Materials and Supplies	Sunnlies						
27248 - STAPLES INC DBA QUILL LLC	34220828	BOH materials & supplies Staples/Quill	Paid by Check # 09/13/2023 1144707	09/13/2023	09/20/2023	09/20/2023	15.16
27248 - STAPLES INC DBA QUILL LLC	34200155		Paid by Check # 09/13/2023 1144708	09/13/2023	09/20/2023	09/20/2023	56.83
27248 - STAPLES INC DBA QUILL LLC	34195657		Paid by Check # 09/13/2023 1144709	09/13/2023	09/20/2023	09/20/2023	5.93
31282 - SUNRISE SPRINGS WATER CO	170511		Paid by Check # 09/13/2023 1144712	09/13/2023	⁻ 09/20/2023	09/20/2023	31.50
31282 - SUNRISE SPRINGS WATER CO	180693		Paid by Check # 09/27/2023 1145445	09/27/2023	10/04/2023	10/04/2023	42.50
27248 - STAPLES INC DBA QUILL LLC	34428313		Paid by Check # 09/27/2023 1145442	09/27/2023	10/04/2023	10/04/2023	26.34
27248 - STAPLES INC DBA QUILL LLC	34429829		Paid by Check # 09/27/2023 1145443	09/27/2023	10/04/2023	10/04/2023	18.59
27248 - STAPLES INC DBA QUILL LLC	34430350		Paid by Check # 09/27/2023	09/27/2023	10/04/2023	10/04/2023	18.59
19310 - GEAUGA COUNTY TOWNSHIP ASSOCIATION	10252023		Paid by Check # 09/27/2023 1145439	09/27/2023	· 10/04/2023	10/04/2023	105.00
, cooca mon		Account 701.53	01 - Materials and Supplies S	Supplies Totals	Invoice Transaction	ns 9	\$320.44
Account 801 - Equipment 45165 - COMDOC INC	in5868939	BOH Equipment blanket	Paid by Check # 09/20/2023	09/20/2023	09/27/2023	09/27/2023	68.38
			1145108 Account 801 - Eq	uipment Totals	Invoice Transaction	ns 1	\$68.38
					2		400.50
Account 901.5302 - Other Other Expenses							
39809 - CUYAHOGA COUNTY BD OF HEALTH	ESI2023-08	BOH other Cuyahoga	Paid by Check # 09/06/2023 1144221	09/06/2023	09/13/2023	09/13/2023	2,000.00
17180 - OHIO DIVISION OF REAL ESTATE	082023	BOH - other - Ohio Div. of Real Estate	Paid by Check # 09/13/2023 1144706	09/13/2023	09/20/2023	09/20/2023	22.50



County								
34331 - VERIZON WIRELESS	9942768989	BOH other - Verizon	Paid by Check # 09	9/13/2023	09/13/2023	09/20/2023	09/20/2023	426.37
8784 - TREASURER OF STATE OF OHIO / AOS	04A23GEAU- FA22	BOH other Treas of State OH / AOS	Paid by Check # 09 1145430	9/27/2023	09/27/2023	10/04/2023	10/04/2023	3,341.50
	FAZZ	- ,	unt 901.5302 - Oth	ner Other Ex	penses Totals	Invoice Transaction	s 4	\$5,790.37
Account 902 - Travel				4				
16987 - GEAUGA COUNTY SHERIFF	23-113.1	BOH travel blanket	Paid by Check # 09	9/06/2023	09/06/2023	³ 09/13/2023	09/13/2023	173.35
42013 - CLEVELAND PLUMBING INDUSTRY	10102023	BOH travel blanket	Paid by Check # 0	9/13/2023	09/13/2023	³ 09/20/2023	09/20/2023	50.00
16987 - GEAUGA COUNTY SHERIFF	23-115.1	BOH travel blanket	1144721 Paid by Check # 0	9/20/2023	09/20/2023	³ 09/27/2023	09/27/2023	10.00
724 - CHARDON OIL CO INC	7687584	BOH Travel Chardon Oil	•	9/20/2023	09/20/2023	09/27/2023	09/27/2023	250.67
2379 - INTERSTATE TOWING & TRANSPORT SPECIALISTS INC	23-90005	BOH travel blanket	1145079 Paid by Check # 09 1145421	9/27/2023	09/27/2023	10/04/2023	10/04/2023	85.00
SPECIALISTS INC				ccount 902 -	Travel Totals	Invoice Transaction	s 5	\$569.02
		S	ub Department 00 -	Non Departi	mental Totals	Invoice Transaction	s 22	\$13,848.21
			Department 053 - I			Invoice Transaction	s 22	\$13,848.21
			Fund 6002 - Bo	ard of Healt	h Fund Totals	Invoice Transaction	s 66	\$0.00
Fund 6005 - Food Service Fund Account 101.9999 - Cash Equity								45355
34331 - VERIZON WIRELESS	9942768989.1	Food Service - other verizon	Paid by Check # 0	9/13/2023	09/13/2023	09/20/2023	09/20/2023	(98.90)
724 - CHARDON OIL CO INC	7687584.1	Food Service travel Chardon Oil	Paid by Check # 09 1145080	9/20/2023	09/20/2023	09/27/2023	09/27/2023	(176.23)
			Account 101.	9999 - Cash	Equity Totals	Invoice Transaction	s 2	(\$275.13)
Account 202 - Acccounts Payable								
34331 - VERIZON WIRELESS	9942768989.1	Food Service - other	Paid by Check # 0	9/13/2023	09/13/2023	09/20/2023	09/20/2023	.00
724 - CHARDON OIL CO INC	7687584.1	verizon Food Service travel	1144715 Paid by Check # 0	9/20/2023	09/20/2023	09/27/2023	09/27/2023	.00
		Chardon Oil	1145080	Accesumts D	Totale	Invoice Transaction		\$0.00
			Account 202 -	Acceounts P	ayable Totals	THVOICE TRAITS ACTION	5 Z	\$0.00
Department 053 - Health Department Sub Department 00 - Non Departmental Account 901 - Other								
34331 - VERIZON WIRELESS	9942768989.1	Food Service - other verizon	Paid by Check # 09	9/13/2023	09/13/2023	09/20/2023	09/20/2023	98.90
		VCHZUH		Account 901 -	Other Totals	Invoice Transaction	s 1	\$98.90
			,	ACCOUNTE DOL	Carci Totals	invoice manadetion	J 1	Ψ.50.90
Account 902 - Travel 724 - CHARDON OIL CO INC	7687584.1	Food Service travel	Paid by Check # 0	9/20/2023	09/20/2023	09/27/2023	09/27/2023	176.23
		Chardon Oil	1145080	•	•			



						•	
			Account 90 2	2 - Travel Totals	Invoice Tra	nnsactions 1	\$176.23
		9	Sub Department 00 - Non Depa	rtmental Totals	Invoice Tra	nsactions 2	\$275.13
			Department 053 - Health De	partment Totals	Invoice Tra	nsactions 2	\$275.13
			Fund 6005 - Food Serv	vice Fund Totals	Invoice Tra	nsactions 6	\$0.00
Fund 6011 - Private Water Systems Fund							
Account 101.9999 - Cash Equity							
38370 - BIOSOLUTIONS LLC	53626	Private water testing	Paid by Check # 09/06/2023	09/06/2023	09/13/2023	09/13/2023	(50.00)
22431 - GEAUGA COUNTY WATER	525003	Private Water other GC	1144220 Paid by Check # 09/06/2023	09/06/2023	09/13/2023	09/13/2023	(525.00)
RESOURCES		WR 036	1144214			, ,	, ,
22431 - GEAUGA COUNTY WATER	0425009	Private Water other GC	Paid by Check # 09/06/2023	09/06/2023	09/13/2023	09/13/2023	(425.00)
RESOURCES		WR 036	1144215 Account 101.9999 - Ca	sh Fauity Totals	Invoice Tra	insactions 3	(\$1,000.00)
Account 202 Accounts Devalle			Account 101:3333	an Equity Totals	THVOICE TTO	iiisactions 3	(ψ1,000.00)
Account 202 - Accounts Payable 38370 - BIOSOLUTIONS LLC	53626	Private water testing	Paid by Check # 09/06/2023	09/06/2023	09/13/2023	09/13/2023	.00
30370 2103020110113 220	33020	Trivate water testing	1144220	03/00/2023	03/13/2023	03/13/2023	.00
22431 - GEAUGA COUNTY WATER	525003	Private Water other GC	Paid by Check # 09/06/2023	09/06/2023	09/13/2023	09/13/2023	.00
RESOURCES 22431 - GEAUGA COUNTY WATER	0425009	WR 036	1144214 Paid by Check # 09/06/2023	09/06/2023	00/12/2022	00/12/2022	.00
RESOURCES	0423009	Private Water other GC WR 036	1144215	09/00/2023	09/13/2023	09/13/2023	.00
11200011020							
			Account 202 - Acccounts	Payable Totals	Invoice Tra	nnsactions 3	\$0.00
Department 053 - Health Department Sub Department 00 - Non Departmental Account 901 - Other			Account 202 - Acccounts	s Payable Totals	Invoice Tra	nsactions 3	\$0.00
Sub Department 00 - Non Departmental	53626	Private water testing	Paid by Check # 09/06/2023	Payable Totals 09/06/2023	Invoice Tra 09/13/2023	onsactions 3 09/13/2023	\$0.00 50.00
Sub Department 00 - Non Departmental Account 901 - Other 38370 - BIOSOLUTIONS LLC			Paid by Check # 09/06/2023 1144220	09/06/2023	09/13/2023	09/13/2023	50.00
Sub Department 00 - Non Departmental Account 901 - Other 38370 - BIOSOLUTIONS LLC 22431 - GEAUGA COUNTY WATER	53626 525003	Private Water other GC	Paid by Check # 09/06/2023 1144220 Paid by Check # 09/06/2023				·
Sub Department 00 - Non Departmental Account 901 - Other 38370 - BIOSOLUTIONS LLC 22431 - GEAUGA COUNTY WATER RESOURCES 22431 - GEAUGA COUNTY WATER		Private Water other GC WR 036 Private Water other GC	Paid by Check # 09/06/2023 1144220 Paid by Check # 09/06/2023 1144214 Paid by Check # 09/06/2023	09/06/2023	09/13/2023	09/13/2023	50.00
Sub Department 00 - Non Departmental Account 901 - Other 38370 - BIOSOLUTIONS LLC 22431 - GEAUGA COUNTY WATER RESOURCES	525003	Private Water other GC WR 036	Paid by Check # 09/06/2023 1144220 Paid by Check # 09/06/2023 1144214 Paid by Check # 09/06/2023 1144215	09/06/2023	09/13/2023 09/13/2023 - 09/13/2023	09/13/2023 09/13/2023	50.00 525.00
Sub Department 00 - Non Departmental Account 901 - Other 38370 - BIOSOLUTIONS LLC 22431 - GEAUGA COUNTY WATER RESOURCES 22431 - GEAUGA COUNTY WATER	525003	Private Water other GC WR 036 Private Water other GC WR 036	Paid by Check # 09/06/2023 1144220 Paid by Check # 09/06/2023 1144214 Paid by Check # 09/06/2023 1144215	09/06/2023 09/06/2023 09/06/2023 1 - Other Totals	09/13/2023 09/13/2023 · 09/13/2023 Invoice Tra	09/13/2023 09/13/2023 09/13/2023	50.00 525.00 425.00
Sub Department 00 - Non Departmental Account 901 - Other 38370 - BIOSOLUTIONS LLC 22431 - GEAUGA COUNTY WATER RESOURCES 22431 - GEAUGA COUNTY WATER	525003	Private Water other GC WR 036 Private Water other GC WR 036	Paid by Check # 09/06/2023 1144220 Paid by Check # 09/06/2023 1144214 Paid by Check # 09/06/2023 1144215 Account 90	09/06/2023 09/06/2023 09/06/2023 1 - Other Totals rtmental Totals	09/13/2023 09/13/2023 *09/13/2023 Invoice Tra	09/13/2023 09/13/2023 09/13/2023 ansactions 3	50.00 525.00 425.00 \$1,000.00 \$1,000.00
Sub Department 00 - Non Departmental Account 901 - Other 38370 - BIOSOLUTIONS LLC 22431 - GEAUGA COUNTY WATER RESOURCES 22431 - GEAUGA COUNTY WATER	525003	Private Water other GC WR 036 Private Water other GC WR 036	Paid by Check # 09/06/2023 1144220 Paid by Check # 09/06/2023 1144214 Paid by Check # 09/06/2023 1144215 Account 90 Sub Department 00 - Non Depa Department 053 - Health Department	09/06/2023 09/06/2023 09/06/2023 1 - Other Totals rtmental Totals partment Totals	09/13/2023 09/13/2023 *09/13/2023 Invoice Tra Invoice Tra	09/13/2023 09/13/2023 09/13/2023 ansactions 3 ansactions 3	\$1,000.00 \$1,000.00 \$1,000.00
Sub Department 00 - Non Departmental Account 901 - Other 38370 - BIOSOLUTIONS LLC 22431 - GEAUGA COUNTY WATER RESOURCES 22431 - GEAUGA COUNTY WATER RESOURCES Fund 6021 - Public Health Infrastructure	525003	Private Water other GC WR 036 Private Water other GC WR 036	Paid by Check # 09/06/2023 1144220 Paid by Check # 09/06/2023 1144214 Paid by Check # 09/06/2023 1144215 Account 90	09/06/2023 09/06/2023 09/06/2023 1 - Other Totals rtmental Totals partment Totals	09/13/2023 09/13/2023 *09/13/2023 Invoice Tra Invoice Tra	09/13/2023 09/13/2023 09/13/2023 ansactions 3	50.00 525.00 425.00 \$1,000.00 \$1,000.00
Sub Department 00 - Non Departmental Account 901 - Other 38370 - BIOSOLUTIONS LLC 22431 - GEAUGA COUNTY WATER RESOURCES 22431 - GEAUGA COUNTY WATER RESOURCES Fund 6021 - Public Health Infrastructure Account 101.9999 - Cash Equity	525003 0425009	Private Water other GC WR 036 Private Water other GC WR 036	Paid by Check # 09/06/2023 1144220 Paid by Check # 09/06/2023 1144214 Paid by Check # 09/06/2023 1144215 Account 90 Sub Department 00 - Non Depa Department 053 - Health Department 051 - Private Water System	09/06/2023 09/06/2023 09/06/2023 1 - Other Totals ortmental Totals partment Totals partment Totals	09/13/2023 09/13/2023 109/13/2023 Invoice Tra Invoice Tra Invoice Tra Invoice Tra	09/13/2023 09/13/2023 09/13/2023 ansactions 3 ansactions 3 ansactions 9	\$0.00 525.00 425.00 \$1,000.00 \$1,000.00 \$0.00
Sub Department 00 - Non Departmental Account 901 - Other 38370 - BIOSOLUTIONS LLC 22431 - GEAUGA COUNTY WATER RESOURCES 22431 - GEAUGA COUNTY WATER RESOURCES Fund 6021 - Public Health Infrastructure	525003	Private Water other GC WR 036 Private Water other GC WR 036	Paid by Check # 09/06/2023 1144220 Paid by Check # 09/06/2023 1144214 Paid by Check # 09/06/2023 1144215	09/06/2023 09/06/2023 09/06/2023 1 - Other Totals rtmental Totals partment Totals	09/13/2023 09/13/2023 *09/13/2023 Invoice Tra Invoice Tra	09/13/2023 09/13/2023 09/13/2023 ansactions 3 ansactions 3	\$1,000.00 \$1,000.00 \$1,000.00
Sub Department 00 - Non Departmental Account 901 - Other 38370 - BIOSOLUTIONS LLC 22431 - GEAUGA COUNTY WATER RESOURCES 22431 - GEAUGA COUNTY WATER RESOURCES Fund 6021 - Public Health Infrastructure Account 101.9999 - Cash Equity	525003 0425009	Private Water other GC WR 036 Private Water other GC WR 036	Paid by Check # 09/06/2023 1144220 Paid by Check # 09/06/2023 1144214 Paid by Check # 09/06/2023 1144215 Account 90 Sub Department 00 - Non Depa Department 053 - Health Department 051 - Private Water System	09/06/2023 09/06/2023 09/06/2023 1 - Other Totals ortmental Totals partment Totals partment Totals	09/13/2023 09/13/2023 109/13/2023 Invoice Tra Invoice Tra Invoice Tra Invoice Tra	09/13/2023 09/13/2023 09/13/2023 ansactions 3 ansactions 3 ansactions 9	\$0.00 525.00 425.00 \$1,000.00 \$1,000.00 \$0.00



Invoice Date Range 09/01/23 - 09/30/23

County.							
56273 - CHARDON STORAGE LLC	4955	phep OTHER - STORAGE	Paid by Check # 09/27/2023 1145459	09/27/2023	10/04/2023	10/04/2023	(145.00)
			Account 101.9999 - Casl	n Equity Totals	Invoice Transaction	ns 3	(\$1,247.50)
Account 202 - Acccounts Payable							
26236 - STERICYCLE	1012736566	PHEP Other Stericycle	Paid by Check # 09/20/2023 1145102	09/20/2023	09/27/2023	09/27/2023	.00
26236 - STERICYCLE	1012720912	PHEP Other Stericycle	Paid by Check # 09/20/2023 1145102	09/20/2023	09/27/2023	09/27/2023	.00
56273 - CHARDON STORAGE LLC	4955	phep OTHER - STORAGE	Paid by Check # 09/27/2023 1145459	09/27/2023	10/04/2023	10/04/2023	.00
			Account 202 - Acccounts	Payable Totals	Invoice Transaction	ns 3	\$0.00
Department 053 - Health Department Sub Department 00 - Non Departmental Account 901 - Other							
26236 - STERICYCLE	1012736566	PHEP Other Stericycle	Paid by Check # 09/20/2023 1145102	09/20/2023	09/27/2023	09/27/2023	551.25
26236 - STERICYCLE	1012720912	PHEP Other Stericycle	Paid by Check # 09/20/2023 1145102	09/20/2023	09/27/2023	09/27/2023	551.25
56273 - CHARDON STORAGE LLC	4955	phep OTHER - STORAGE	Paid by Check # 09/27/2023 1145459	09/27/2023	10/04/2023	10/04/2023	145.00
				- Other Totals	Invoice Transaction	ns 3	\$1,247.50
		SI	ub Department 00 - Non Depar	tmental Totals	Invoice Transaction	ns 3	\$1,247.50
			Department 053 - Health Department	artment Totals	Invoice Transaction	ns 3	\$1,247.50
		Fund	d 6021 - Public Health Infrast	tructure Totals	Invoice Transaction	ns 9	\$0.00
Fund 6023 - Sewage Treatment System Account 101.9999 - Cash Equity							·
7063 - THE BALDWIN GROUP INC	120748	sewage other blanket	Paid by Check # 09/06/2023 1144198	09/06/2023	09/13/2023	09/13/2023	(857.63)
34331 - VERIZON WIRELESS	9942768989.2	sewage other verizon	Paid by Check # 09/13/2023	09/13/2023	09/20/2023	09/20/2023	(237.91)
14430 - DEX IMAGING LLC	9692531	sewage equipment maintenance blanket	Paid by Check # 09/13/2023 1144703	09/13/2023	09/20/2023	09/20/2023	(147.97)
16987 - GEAUGA COUNTY SHERIFF	23-114.1	sewage travel blanket	Paid by Check # 09/13/2023 1144705	09/13/2023	09/20/2023	09/20/2023	(24.54)
8314 - CENTERRA CO-OP	1077879-8	sewage travel centerra	Paid by Check # 09/20/2023 1145089	09/20/2023	09/27/2023	09/27/2023	(372.28)
724 - CHARDON OIL CO INC	7687584.2	sewage travel chardon oil	Paid by Check # 09/20/2023	09/20/2023	09/27/2023	09/27/2023	(124.15)
1780 - AMERICAN BUSINESS FORMS	06940631	sewage other blanket	Paid by Check # 09/27/2023 1145420	09/27/2023	10/04/2023	10/04/2023	(221.00)
			Account 101.9999 - Casl	Equity Totals	Invoice Transaction	ns 7	(\$1,985.48)

Account 202 - Acccounts Payable



Invoice Date Range 09/01/23 - 09/30/23

County								
7063 - THE BALDWIN GROUP INC	120748	sewage other blanket	Paid by Check #	09/06/2023	09/06/2023	09/13/2023	09/13/2023	.00
34331 - VERIZON WIRELESS	9942768989.2	sewage other verizon	1144198 Paid by Check #	09/13/2023	09/13/2023	09/20/2023	09/20/2023	.00
14430 - DEX IMAGING LLC	9692531	sewage equipment	1144716 Paid by Check #	09/13/2023	09/13/2023	09/20/2023	09/20/2023	.00
16987 - GEAUGA COUNTY SHERIFF	23-114.1	maintenance blanket sewage travel blanket	1144703 Paid by Check #	09/13/2023	09/13/2023	09/20/2023	09/20/2023	.00
8314 - CENTERRA CO-OP	1077879-8	sewage travel centerra	1144705 Paid by Check #	09/20/2023	09/20/2023	09/27/2023	09/27/2023	.00
		· ·	1145089					
724 - CHARDON OIL CO INC	7687584.2	sewage travel chardon oi	il Paid by Check # 1145081	09/20/2023	09/20/2023	09/27/2023	09/27/2023	.00
1780 - AMERICAN BUSINESS FORMS	06940631	sewage other blanket	Paid by Check # 1145420	09/27/2023	09/27/2023	10/04/2023	10/04/2023	.00
				- Acccounts P	Payable Totals	Invoice	Transactions 7	\$0.00
Department 053 - Health Department Sub Department 00 - Non Departmental Account 801.5302 - Equipment Equipment	: Maintenance							
14430 - DEX IMAGING LLC	9692531	sewage equipment	Paid by Check #	09/13/2023	09/13/2023	09/20/2023	09/20/2023	147.97
		maintenance blanket	1144703					+447.07
		Account 801.5302	- Equipm ent Equ	rpment Maint	enance Lotals	Invoice	Transactions 1	\$147.97
Account 901 - Other	120740		5 111 61 1 1	00/05/0000	00/05/0000	00/40/2022	00/40/0000	057.60
7063 - THE BALDWIN GROUP INC	120748	sewage other blanket	Paid by Check # 1144198	09/06/2023	09/06/2023	09/13/2023	09/13/2023	857.63
34331 - VERIZON WIRELESS	9942768989.2	sewage other verizon	Paid by Check # 1144716	09/13/2023	09/13/2023	09/20/2023	09/20/2023	237.91
1780 - AMERICAN BUSINESS FORMS	06940631	sewage other blanket	Paid by Check # 1145420	09/27/2023	09/27/2023	10/04/2023	10/04/2023	221.00
			1143420	Account 901	- Other Totals	Invoice	Transactions 3	\$1,316.54
Account 902 - Travel								
16987 - GEAUGA COUNTY SHERIFF	23-114.1	sewage travel blanket	Paid by Check # 1144705	09/13/2023	09/13/2023	09/20/2023	09/20/2023	24.54
8314 - CENTERRA CO-OP	1077879-8	sewage travel centerra	Paid by Check #	09/20/2023	09/20/2023	09/27/2023	09/27/2023	372.28
724 - CHARDON OIL CO INC	7687584.2	sewage travel chardon oi	1145089 il Paid by Check # 1145081	09/20/2023	09/20/2023	09/27/2023	09/27/2023	124.15
			1143001	Account 902 -	Travel Totals	Invoice	Transactions 3	\$520.97
		S	ub Department 00	- Non Depart	mental Totals	Invoice	Transactions 7	\$1,985.48
		*	Department 053	- Health Depa	rtment Totals	Invoice	Transactions 7	\$1,985.48
		Fu	nd 6023 - Sewa g	e Treatment S	System Totals	Invoice	Transactions 21	\$0.00
			_					

Fund **6036 - Environmental Health Assistance**Account **101.9999 - Cash Equity**



County							
15207 - KLARICH FARMS LLC	499	6036 Environmental Health Assistance	Paid by Check # 09/06/2023 1144211	09/06/2023	09/13/2023	09/13/2023	(14,764.00)
15207 - KLARICH FARMS LLC	498	6036 Environmental Health Assistance	Paid by Check # 09/06/2023 1144211	09/06/2023	09/13/2023	09/13/2023	(14,264.00)
13956 - TJ SMITH EXCAVATING LLC	082923	6036 Environmental Health Assistance	Paid by Check # 09/06/2023 1144207	09/06/2023	09/13/2023	09/13/2023	(28,000.00)
		ricular Assistance	Account 101.9999 - Cas	h Equity Totals	Invoice Transa	actions 3	(\$57,028.00)
Account 202 - Acccounts Payable 15207 - KLARICH FARMS LLC	499	6036 Environmental	Paid by Check # 09/06/2023	09/06/2023	09/13/2023	09/13/2023	.00
15207 - KLARICH FARMS LLC	498	Health Assistance 6036 Environmental	1144211 Paid by Check # 09/06/2023	09/06/2023	09/13/2023	09/13/2023	.00
13956 - TJ SMITH EXCAVATING LLC	082923	Health Assistance 6036 Environmental	1144211 Paid by Check # 09/06/2023	09/06/2023	09/13/2023	09/13/2023	.00
		Health Assistance	1144207 Account 202 - Acccounts	Payable Totals	Invoice Transa	actions 3	\$0.00
Department 053 - Health Department Sub Department 00 - Non Departmental Account 901 - Other							
15207 - KLARICH FARMS LLC	499	6036 Environmental Health Assistance	Paid by Check # 09/06/2023 1144211	09/06/2023	09/13/2023	09/13/2023	14,764.00
15207 - KLARICH FARMS LLC	498	6036 Environmental Health Assistance	Paid by Check # 09/06/2023 1144211	09/06/2023	09/13/2023	09/13/2023	14,264.00
13956 - TJ SMITH EXCAVATING LLC	082923	6036 Environmental Health Assistance	Paid by Check # 09/06/2023 1144207	09/06/2023	09/13/2023	09/13/2023	28,000.00
		ricalar Assistance		- Other Totals	Invoice Transa	actions 3	\$57,028.00
			Sub Department 00 - Non Depar	rtmental Totals	Invoice Transa	actions 3	\$57,028.00
			Department 053 - Health Dep			actions 3	\$57,028.00
		Fund 60	36 - Environmental Health As			<u>-</u>	\$0.00
Fund 6037 - Health For Sale of Property Account 101.9999 - Cash Equity							
34331 - VERIZON WIRELESS	9942768989.3	FSOP - other verizon	Paid by Check # 09/13/2023 1144717	09/13/2023	09/20/2023	09/20/2023	(188.46)
			Account 101.9999 - Cas	h Equity Totals	Invoice Transa	actions 1	(\$188.46)
Account 202 - Accounts Payable 34331 - VERIZON WIRELESS	9942768989.3	FSOP - other verizon	Paid by Check # 09/13/2023	09/13/2023	09/20/2023	09/20/2023	.00
			Account 202 - Acccounts	Payable Totals	Invoice Transa	actions 1	\$0.00
Department 053 - Health Department Sub Department 00 - Non Departmental Account 901 - Other							
34331 - VERIZON WIRELESS	9942768989.3	FSOP - other verizon	Paid by Check # 09/13/2023 1144717	09/13/2023	09/20/2023	09/20/2023	188.46



			Account 901 - Other Totals	Invoice Trans	sactions 1	\$188.46
			Sub Department 00 - Non Departmental Totals Invoice Transactions 1			\$188.46
			Department 053 - Health Department Totals Invoice Transactions 1			\$188.46
			Fund 6037 - Health For Sale of Property Totals	Invoice Trans	sactions 3	\$0.00
Fund 6042 - Population Health Fund Account 101.9999 - Cash Equity						
42733 - KT'S CUSTOM LOGOS	44398	Outreach	Paid by Check # 09/27/2023 09/27/2023 1145450	10/04/2023	10/04/2023	(1,148.64)
			Account 101,9999 - Cash Equity Totals	Invoice Trans	sactions 1	(\$1,148.64)
Account 202 - Acccounts Payable						
42733 - KT'S CUSTOM LOGOS	44398	Outreach	Paid by Check # 09/27/2023 09/27/2023 1145450	10/04/2023	10/04/2023	.00
			Account 202 - Acccounts Payable Totals	Invoice Trans	sactions 1	\$0.00
Department 053 - Health Department Sub Department 00 - Non Departmental Account 601 - Contract Services						
42733 - KT'S CUSTOM LOGOS	44398	Outreach	Paid by Check # 09/27/2023 09/27/2023 1145450	10/04/2023	10/04/2023	1,148.64
			Account 601 - Contract Services Totals	Invoice Trans	sactions 1	\$1,148.64
			Sub Department 00 - Non Departmental Totals	Invoice Trans	sactions 1	\$1,148.64
			Department 053 - Health Department Totals	Invoice Trans	sactions 1	\$1,148.64
			Fund 6042 - Population Health Fund Totals	Invoice Trans	sactions 3	\$0.00
* = Prior Fiscal Year Activity			Grand Totals	Invoice Trans	sactions 126	\$0.00

4.04 Health Commissioner's Report

4.04.01

Oversight and Accountability Select Subcommittee on the Coronavirus Pandemic Hearing

On September 14, the House Committee on Oversight and Accountability Select Subcommittee on the Coronavirus Pandemic held a hearing titled, <u>Oh Doctor, Where Art Thou? Pandemic Erosion of the Doctor-Patient Relationship</u>. Four witnesses presented their testimonies:

- Jeffrey A. Singer, M.D., Senior Fellow at the Cato Institute
- Azadeh Khatibi, M.D., Physician, Medical Ethics and Freedom Advocate
- Jerry Williams, M.D., Founder of Urgent Care 24/7
- Andrea Shane, Chief, Division of Infectious Diseases, Department of Pediatrics, Emory University School of Medicine

In opening remarks, Chair Brad Wenstrup (R-OH) expressed the importance of the doctor-patient relationship to improve health outcomes. He stated that physicians and patients should have the autonomy to decide what is best for the patient without government interference in the relationship. Ranking Member, Raul Ruiz (D-CA), also emphasized the value of the doctor-patient relationship, but also mentioned the need for collaboration between physicians and public health officials to secure the country from future threats. Most members of the select subcommittee and the witnesses did not oppose vaccine requirements during the initial rollout.

Dr. Shane emphasized the COVID-19 vaccine as an important tool to protect against severe disease leading to hospitalization or death, and discussed the history of other vaccine mandates in combating serious illness. In her opening statement, Dr. Shane said she does not believe that COVID-19 vaccine requirements infringed upon the doctor-patient relationship. She further explained that during the COVID-19 pandemic, information was rapidly emerging while new tools were becoming available, requiring changes in practices which could be confusing to many and required time and focused discussion to explain these changes. She emphasized that these explanations of the science were in direct competition with theories and commentary which she stated were not supported by data. Dr. Shane's approach to combating misinformation is to listen, try to understand, and present the information to patients. There was general agreement that vaccine mandates were an optimal way to help protect communities during a desperate time.

4.04.02

988 Hotline Adds Sign Language

The U.S. Department of Health and Human Services (HHS) <u>announced</u> Friday that it would add American Sign Language (ASL) services to the 988 Suicide and Crisis Lifeline. The 988 Suicide and Crisis Lifeline (formerly known as the National Suicide Prevention Lifeline) was launched last year to offer 24/7 access to speak with crisis counselors by call or text who can help people experiencing suicidal thoughts, mental health crisis, or any form of emotional distress. According to the Centers for Disease Control and Prevention (CDC), as of 2021, one death every 11 minutes was due to suicide, which makes it among the top nine leading causes of death in the U.S. for ages 10-64 years. 988 will be available from a videophone—a telephone with a video

screen used by deaf and hard of hearing people— in the coming weeks. The crisis line services have expanded to include Spanish language and services for LGBTQ youth and young adults.

4.04.03

Online Graduate Public Health Courses Available at Kent State

Kent State University College of Public Health is offering 7-week online for-credit courses for public health professionals in local health departments from October 16 – December 10, 2023. These courses would fit within the timeline for the Tuition Reimbursement Initiative ending December 10th.

Staff who have a bachelor's degree may enroll as "graduate guest students" at Kent State. The requirement for submission of Graduate Record Examination (GRE) results is waived for guest students. Credit hours taken as a guest student may be applied to a College of Public Health degree program if the individual later decides to pursue a degree.

These online graduate courses are being offered during this 7-week session:

- Health Care Systems (HPM 63003)
- Social Determinants of Health Behavior (SBS 54634)
- Social and Behavioral Science Theories (SBS 60021)
- Interprofessional Response to COVID-19 (HPM 60195)
- Excel for Health Research (BST 60195)
- Sex: A Wicked Public Health Problem (HPM 63013)
- Foundations of Effective Public Health Leadership (HPM 63018)

Course descriptions can be found <u>here</u>. The online application for guest admission to graduate studies at Kent State can be found <u>here</u>. For additional information contact Karen Baker at <u>kbaker80@kent.edu</u>.

Seven-week for-credit online undergraduate courses are also being offered this fall. For additional information contact publichealth@kent.edu.

4.04.04

Corey Hamilton Assumes AOHC Presidency

Corey Hamilton, MS, RD, LD, Health Commissioner of the Zanesville-Muskingum Health Department, took the gavel as the 2023-2024 President of the Board of the Association of Ohio Health Commissioners (AOHC) at the association's recent annual Fall Conference.

Joining Ms. Hamilton on the 2023-24 Board are:

Melissa Howell, Greene County, Past President; Ben Robison, Wood County, President Elect; Angela DeRolph, Perry County, Vice President; Shawn Ray, Noble County, Treasurer; Matt Clayton, Springdale City, Director-at-Large; Kimberly Cupp, Fulton County, Director-at-Large; Garrett Guillozet, Delaware County, Director-at-Large; Jason Orcena, Union County, Director-

at-Large; Chad Brown, Licking County, Central District Director; Nicholas Cascarelli, Wayne County, Northeast District Director; Brandon Fischer, Allen County, NW District Director; Charles Patterson, Southwest District Director; Jack Pepper, Athens County Administrator, Southeast District Director.

4.04.05

COVID-19 Vaccine

The Advisory Committee on Immunization Practices' (ACIP's) recommendation for all persons 6 months of age and older to receive the 2023-2024 COVID-19 vaccine was officially adopted by the CDC Director on September 12, 2023. Private payers will be working to incorporate this vaccine into their payment schedules in the coming weeks. ACIP has recommended that Pfizer's Prevnar 20 be included as a pediatric pneumococcal vaccine option, along with Merck's Vaxneuvance. The Morbidity and Mortality Weekly Report (MMWR) that officially adopts this recommendation into the pediatric vaccination schedule has not yet been published but we expect that to happen by early October. This publication typically serves as a signal for private payers to begin loading payment for newly approved vaccines.

RSV (Adult) Vaccines

During their June meeting, the ACIP recommended a dose of RSV vaccine for older adults 60 years of age and older using shared decision-making between the patient and healthcare provider. These details were published in the <u>MMWR</u> at the end of July, which is typically a signal to insurance carriers to begin paying for the newly approved vaccines.

4.04.06

New Research: Ways to Reduce Harassment Faced by Health Department Leaders during Public Health Emergencies

The National Association of County and City Health Officials (NACCHO) partnered with the University of Southern California, San Mateo County Health, and Alala Advisors LLC to explore how the harassment that public health officials faced during and after the COVID-19 pandemic can be addressed. Their new research examined four critical aspects of their experiences: (1) harassment, (2) trauma, (3) systemic backlash, and (4) burnout. These experiences have strained the roles of public health leaders and left them pessimistic about the future. The researchers advocate for improved security measures, mental health support, increased public awareness, and better education for political leaders to protect the public health workforce. Discover more in the full article here.

3

October 25, 2023

4.04.07

Mail-Order COVID-19 Tests Available

The federal government <u>announced</u> home delivery of free COVID-19 tests will be available starting September 25 through COVIDtest.gov. This program comes amidst the increased COVID-19 hospitalizations in recent months. Each household will be able to order four testing kits for home delivery with clear instructions on when the tests expire. The U.S. Department of Health and Human Services (HHS), through the Administration for Strategic Preparedness and Response (ASPR), will invest \$600 million to go to 12 domestic COVID-19 test manufacturers to create an additional 200 million tests for distribution. These investments aim to improve preparedness for COVID-19 and other future pandemic threats by securing and strengthening the nation's capacity to manufacture tests. The administration wants to ensure that Americans have access to tests that can detect the circulating variants. CDC <u>recommends</u> people get tested immediately if they have COVID-19 symptoms or within five days of exposure to someone with COVID-19.

4.04.08

Litigation Tracker

Litigation is an important tool for both defending and advancing public health policy. This resource from the Public Health Law Center shares information and official court documents from select lawsuits, including commercial tobacco control and health eating. Additionally, it also includes some cases relevant to cross-cutting issues that affect public health, such as preemption and First Amendment considerations. See Litigation Tracker for access.

4.04.09

MWR 10/6/2023 Synopsis

- An analysis of data from 3,218 people aged 60 or older who were hospitalized with RSV infection from 12 states from July 2022 to June 2023 from the Respiratory Syncytial Virus—Associated Hospitalization Surveillance Network revealed that 54.1% were 75 or older, and 95.5% had at least one underlying condition, the most common being: obesity, chronic obstructive pulmonary disease, congestive heart failure, and diabetes. 18.5% experienced severe outcomes with 17% admitted to intensive care, 4.8% requiring mechanical ventilation, and 4.7% dying. 17.2% of all cases occurred in long-term care facility residents.
- Data from February 1, 2022, to May 31, 2023, among 5,784 people aged 60 or older hospitalized for RSV (5.3%), Covid-19 (81.8%), or flu (12.9%) across 20 states from the Investigating Respiratory Viruses in the Acutely III (IVY) Network were analyzed to compare disease severity. Patients hospitalized with RSV were 2 to 3 times more likely to need oxygen therapy or noninvasive ventilation than those hospitalized for Covid-19 or flu, and were approximately 1.5 times more likely to be admitted to ICU. Those hospitalized with RSV had similar odds of requiring invasive mechanical ventilation or

- dying compared with those hospitalized for Covid-19, but these odds were twice as high compared with those hospitalized with the flu.
- An analysis of data from the COVID-19–Associated Hospitalization Surveillance Network (COVID-NET) from January-August 2023 revealed that following a 86% decrease from January to July, Covid-19-associated hospitalization rates among people aged 65 or older increased from 6.8 per 100,000 in mid-July to 16.4 in late August. People aged 65 or older accounted for 62.9% of all hospitalizations, 61.3% of ICU admissions, and 87.9% of in-hospital deaths. 90.3% had multiple underlying conditions and only 23.5% had received the recommended bivalent vaccine.
- National Healthcare Safety Network (NHSN) Covid-19 vaccination data from October 31, 2022 to May 7, 2023 were analyzed to identify disparities among long-term care facility residents. Prevalence of up-to-date vaccination status (received a bivalent booster dose or completed primary series within last 2 months) was much lower in the South (37.7%) and Southeast (36.5%) regions compared with the Pacific Northwest (53.3%) and Mountain West (59.6%) regions. Up-to-date coverage was lowest among Blacks (36.5%) and multiracial residents (42.2%), and was lower for Hispanics (36.5%) than non-Hispanics (44.5%). Coverage increased with age (37.7% for those aged 30-49, compared to 46% for those aged 75 or older), and was slightly higher among women (44.6%) compared to men (42.4%).
- Per National Vital Statistics System Mortality Data, death rates for stroke declined from 2001 to 2021 across all regions, remaining highest in the South and lowest in the Northeast. In the South, stroke death rates declined from 63 per 100,000 population in 2001 to 39.5 in 2013, then rose to 46.9 in 2021. In the Midwest, rates fell from 59.4 in 2001 to 37.4 in 2013, rising to 42.2 in 2021. In the West, rates fell from 60.9 in 2001 to 33.8 in 2014, rising to 40 in 2021. And in the Northeast, rates fell from 47.2 in 2001 all the way to 28.6 in 2019 before rising to 30.2 in 2021.

4.04.10

MMWR 9/29/2023 Synopsis

- Based on analysis of data from the Fall 2022 DocStyles survey of 1,752 healthcare providers, 82.9% recommend Covid-19 vaccination to women of reproductive age, while just 54.7% administer it in their practice. Among those who care for pregnant women, OBGYNs were more likely to recommend Covid-19 vaccine to pregnant patients (94.2%) than were family doctors (82.1%). Providers were more likely to administer Covid-19 vaccine if they also offer flu and Tdap vaccines onsite.
- Massachusetts examined Covid-19 vaccination coverage among 102, 275 pregnant women of different racial and ethnic groups from May 1, 2021, to October 31, 2022, and found that receipt of 1 or more doses of a Covid-19 vaccine before or during pregnancy was 41.6% overall and was highest among Asians (55.0%) and lowest among Hispanics (26.7%). Coverage increased from May 2021 (22.6%) to April 2022 (50.6%), then

- declined to 45.7% in October 2022. However, inequities among racial and ethnic subgroups were revealed when the data was disaggregated, which can be useful in guiding and targeting public health interventions.
- The Overcoming Covid-19 Network conducted a case-control study during March 9, 2022–May 31, 2023, to evaluate the effectiveness of maternal receipt of a Covid-19 vaccine dose during pregnancy against Covid-19-related hospitalization in infants. Effectiveness was determined to be 35% among infants aged 6 months or younger and 54% among infants under 3 months old. 23% of case patients were admitted to intensive care units, and mechanical ventilation was more commonly needed for infants of unvaccinated mothers (9%) compared with vaccinated mothers (1%).
- *Maybe good data to share with/through WIC and related partners? Providing this type of
 data through messaging targeting pregnant mothers may help inform choices and lead to
 less infant issues??*
- CDC analysis of an Internet panel survey conducted with 1,814 pregnant respondents during March 28-April 16, 2023, revealed that 47.2% reported receiving the flu vaccine before or during their pregnancy, while 55.4% received the Tdap vaccine during pregnancy, and only 27.3% received a Covid-19 bivalent booster dose before or during pregnancy. Hesitancy about flu and Tdap vaccines has increased per these surveys since the 2019 flu season. Those who received a provider recommendation were less hesitant.
- On June 22, 2023, the Advisory Committee on Immunization Practices approved recommendations for the use of 20-Valent pneumococcal conjugate vaccine (PCV20) in children, and the recommendations were adopted by CDC on June 27, 2023. The official recommendations, evidence, rationale, and clinical guidance can be found at: https://stacks.cdc.gov/view/cdc/133252
- Per the National Center for Health Statistics, National Hospital Ambulatory Medical Care Survey data, the rate of emergency department visits with a primary diagnosis of a substance use disorder among adults increased from 74.4 per 10,000 population during 2018–2019 to 103.8 during 2020–2021. Likelihood has remained higher among people age 18-34 compared to those over the age of 35.

6.0 Old Business

<u>6.01</u>

Geauga Public Health Rent Discussion

Further updates and discussion regarding GPH rent.



<u>7.0</u> New Business

<u>7.01</u>

7.01.01

Financial Reports, Resolution 23-10-07-01-01

It is recommended that the Financial Reports to approve payment of bills, as listed in the recapitulation sheets attached to these minutes, be adopted.

7.01.02

Permission to Approve Appropriations for Increase/Decrease

Permission is hereby requested from the Board of Health to approve Appropriations for Increase/Decrease.

7.02

Permission to Allocate \$5,000 for O&M Mailing Costs

Permission is hereby requested from the Board of Health to allocate \$5,000 for mailing costs of the Operation and Maintenance (O&M) program. These funds would be used through December 31, 2023.

7.03

Resolution to Increase Certain Fees, Food Service Program, First Reading

Based upon the staff recommendations, it is recommended that the Board of Health hear the first reading of the following resolution concerning certain Food Service and Food Establishment program fees. When adopted, the fee changes will become effective approximately January 1, 2024. The proposed changes are included in the fee rules following the resolution below:

RESOLUTION OF THE GEAUGA PUBLIC HEALTH BOARD OF HEALTH INCREASING CERTAIN FEES

- WHEREAS, the Ohio Revised Code, Section 3717.07, permits the Board of Health to establish by Rule a uniform system of fees to pay the cost of any service provided by the Board of Health for which no fee is prescribed by law; and
- WHEREAS, it has been determined by the Board of Health through a program cost analysis that the fees for certain services are not generating revenues to pay the cost of providing those services; and
- WHEREAS, the Board of Geauga Public Health is determined to provide quality Public Health services to Geauga County residents in a cost effective manner.

NOW THEREFORE BE IT RESOLVED

That, for the purpose of preserving and promoting the Public Health and Welfare, the foregoing regulations are hereby amended/enacted as follows:

LICENSE CATEGORY	Current Local Fee (\$)	Proposed Local Fee (\$)
Commercial Risk Category 1, <25,000ft ²	187.00	244.00
Commercial Risk Category 2, <25,000ft ²	208.00	278.00
Commercial Risk Category 3, <25,000ft ²	383.00	546.00
Commercial Risk Category 4, <25,000ft ²	480.00	698.00
Commercial Risk Category 1, >25,000ft ²	262.00	360.00
Commercial Risk Category 2, >25,000ft ²	275.00	380.00
Commercial Risk Category 3, >25,000ft ²	931.00	1,394.00
Commercial Risk Category 4, >25,000ft ²	986.00	1,480.00
Non-Commercial Risk Category 1, <25,000ft ²	93.50	122.00
Non-Commercial Risk Category 2, <25,000ft ²	104.00	138.00
Non-Commercial Risk Category 3, <25,000ft ²	191.50	272.00
Non-Commercial Risk Category 4, <25,000ft ²	240.00	348.00
Non-Commercial Risk Category 1, >25,000ft ²	131.00	180.00
Non-Commercial Risk Category 2, >25,000ft ²	137.50	190.00
Non-Commercial Risk Category 3, >25,000ft ²	465.50	696.00

2

October 25, 2023

Non-Commercial Risk Category 4, >25,000ft ²	493.00	740.00
Vending	5.72	6.09
Mobile	90.00	225.00
Temporary Food	60.00	150.00
Non-Commercial Temporary Food	30.00	75.00

Notes:

- 1) Fees shown above do not include State Certification Fee charge of \$28.00 per commercial license and \$14.00 per non-commercial license for Risk Category 1-4 licenses.
- 2) Non-Commercial Risk Category 1-4 fees are 50% of the corresponding Commercial Risk Category fee.
- 3) Non-Commercial Temporary fees are 50% of the Commercial Temporary fee.
- 4) Late fees are assessed at an additional 25% of the established local license fee

Adopted by the Board of Geauga Public Health on December 20, 2023, to become effective January 1, 2024.

Published	, 2023,
	, 2023

9.0

Executive Session

Permission is requested from the Board of Health to enter into Executive Session to discuss matters of pending litigation and personnel and compensation of public employees.

3